


#### WHAT CAN YOU DO IN 5-MINUTES ??

Materials for the *5-Minute Kids™* Program



Volume 1

#### 5-MINUTE THERAPY SERIES

Susan Sexton, M.A. CCC Speech-Language Pathologist

Linda Eve Seth, M.Ed Speech-Language Pathologist

Copyright © 2012 5-Minute Kids™ LLC

#### TABLE OF CONTENTS

Introduction	3
Data Sheets	
Word level	
Phrase Level	
Sentence Level	
Fill in pages	23
Word Bank Lists	
Initial	25
Medial	27
Final	28
Blends	30
Reading Lists	
Word	31
Phrase	
Sentence	
Games for 5-Minute Therapy	48
Envelope Games	54
Homework Activities	
Directions	72
Word of the Day	
Sight Word Flashcards	
Bookmarks	75
Homework sheets	
Percentage Charts	80

#### INTRODUCTION

"What can you DO in 5 minutes?" This is a question often asked by speech-language pathologists, teachers and parents. The 5-Minute Kids™ program has been shown to be successful with students over the past seven years. Students are scheduled for five to ten minute individual sessions several times weekly, depending on severity of the speech disorder. Therapy is often conducted on chairs in the hallway near the child's classroom. The session can take place in the therapy room if it is close to the child's classroom, otherwise valuable therapy time is lost while walking to and from speech.

Students with speech sound errors need as many opportunities to practice as possible. Individual therapy and the structured drill setting in the 5-Minute Kids program allow students to practice intensively on their goals, and to achieve a high number of responses. The following chart shows examples of what can be accomplished in five minutes. The number of responses will vary depending on the age and skills of the child.

**Per 5-Minute Session** 

Task	Number of responses
Name pictures	117
Repeat words	157
Repeat phrases	125
Create sentences	35

The materials in this book provide a variety of activities designed for drill practice in the therapy setting. It is possible to practice a list several times in one session. The individualized session also allows the speech-language pathologist to collect data efficiently. For a complete manual with details for implementation of the program, see 5-Minute Kids<sup>TM</sup>: An Individual, Drill-Based Program for Students with Speech Sound Disorders (2006) by Susan Sexton.

#### ACTIVITIES FOR THE 5-MINUTE SESSION


**BASIC DRILL**: In this task the speech pathologist reads the word, phrase or sentence list to the child and the student repeats the stimulus item. This method can result in well over 100 responses per five-minute session. Each list can be repeated two or three times during a session in order to achieve a sufficient number of words, phrases or sentences. Data collection can easily be included in these structured sessions. Correct responses are tallied and the percentage can be calculated using the percent chart at the back of the book or a calculator. A sample of a data collection sheet has been included as well as a blank sheet for words or sentences which can be filled in to address individual goals. Lists in the "Word Bank" section of the book can be utilized to either create data sheets or can be used as rapid drill lists for modeling/repeating words.

**INDEPENDENT PRACTICE:** The activities in this section are best used when a child has made progress in therapy and no longer requires modeling of correct production. The student can name pictures or read words or sentences from the lists provided in this book. The reading lists are identical to the data lists, and when read aloud provide the opportunity for the student to practice without verbal modeling. The child can also read aloud from books that come from the classroom. Using classroom materials helps connect the speech room practice to the curriculum.

**GAMES FOR THERAPY:** Used occasionally, easy, quick games can provide variety in therapy and are motivating to the child. Several suggestions for simple games are included. The focus of therapy is for the student to produce as many responses as possible in the drill session. This task can be accomplished by having the student say the target response several times in words, phrases or sentences before taking a turn.

**HOMEWORK AND CARRY OVER ACTIVITIES:** An important component of therapy is to provide materials and activities for the child to complete outside of the therapy setting, at school or at home. Materials for homework activities are provided which take very little time to assign and should require little time at home to practice.

# LISTS FOR DRILL PRACTICE



#### **SAMPLE**

# INITIAL R WORDS: ONE SYLLABLE

Word	Date	Date	Date
word	9/4	9/18	
race	1	1	
rack	1	1	
raft	1	1	
rag	1	1	
rage	0	1	
rain	0	1	
raise	0	1	
rake	0	1	
ram	1	1	
ran	0	1	
ranch	1	1	
rang	0	0	
rat	0	0	
rate	1	1	
reach	1	1	
read	1	1	
red	1	1	
rent	0	1	
rest	1	1	
rib	1	1	
rice	0	0	
rich	1	1	
ride	1	1	
right	1	1	
rim	1	1	
Total Correct	16/25	22/25	/25
Percent	64%	88%	

Word	Date	Date	Date
WOIG	9-18		
ring	$\checkmark$		
rinse	X		
rip	X		
ripe	X		
road	X X ✓ ✓ ✓ ✓		
roast	$\checkmark$		
robe	$\checkmark$		
rock	$\checkmark$		
roof	$\checkmark$		
roost	$\checkmark$		
root	$\checkmark$		
rope	$\checkmark$		
rose	$\checkmark$		
rough	X		
round	X		
route	X X ✓ ✓		
row	$\checkmark$		
rug	$\checkmark$		
run			
runt	√ √		
rye	$\checkmark$		
wrap	$\checkmark$		
wreath	X		
wreck	X		
wrench	X		
Total Correct	16/25	/25	/25
Percent	64%		

## INITIAL R WORDS: ONE SYLLABLE

Word	Date	Date	Date
word			
race			
rack			
raft			
rag			
rage			
rain			
raise			
rake			
ram			
ran			
ranch			
rang			
rat			
rate			
reach			
read			
red			
rent			
rest			
rib			
rice			
rich			
ride			
right			
rim			
Total Correct	/25	/25	/25
Percent			

Word	Date	Date	Date
word			
ring			
rinse			
rip			
ripe			
road			
roast			
robe			
rock			
roof			
roost			
root			
rope			
rose			
rough			
round			
route			
row			
rug			
run			
runt			
rye			
wrap			
wreath			
wreck			
wrench			
Total Correct	/25	/25	/25
Percent			

Stud	ent	Name:			

## INITIAL R WORDS: MULTI-SYLLABLE

Word	Date	Date	Date
word			
rabbit			
radio			
rainbow			
rainfall			
raisin			
rapid			
rascal			
rating			
ratings			
reaching			
reading			
ready			
realize			
reason			
recent			
reckless			
recount			
recycle			
reduce			
refuse			
regal			
rental			
rested			
resting			
review			
Total Correct	/25	/25	/25
Percent			

Word	Date	Date	Date
11014			
rhythm			
riding			
ringing			
ripen			
ripples			
roasted			
Robbie			
robot			
robust			
rodent			
rodeo			
rolling			
rooting			
rosebud			
Rosie			
rotten			
rowing			
rudely			
running			
rusty			
wrapping			
wrecking			
wrestle			
wrinkle			
writing			
Total Correct	/25	/25	/25
Percent			

## MEDIAL R WORDS

Word	Date	Date	Date
word			
around			
arrive			
arrow			
barracks			
barrel			
Barry			
berries			
boring			
borrow			
buried			
Cairo			
canary			
caring			
carpet			
carrot			
carry			
carrying			
cherry			
fairy			
furrow			
furry			
Gary			
geranium			
hairy			
horrible			
Total Correct	/25	/25	/25
Percent			

Word	Date	Date	Date
word			
hurricane			
January			
jury			
merry			
narrow			
Paris			
parrot			
pirate			
porridge			
pouring			
scaring			
scary			
sharing			
Sherry			
snoring			
sorry			
surround			
tearing			
terrace			
terrible			
terrific			
tomorrow			
tornado			
Tyrone			
weary			
Total Correct	/25	/25	/25
Percent			

Student Name:	
---------------	--

## FINAL R WORDS: ONE SYLLABLE

Word	Date	Date	Date
word			
air			
bar			
bear			
bore			
burr			
care			
chair			
chore			
core			
dare			
deer			
door			
ear			
fair			
far			
four			
fur			
gear			
hair			
hear			
her			
jar			
mare			
more			
near			
Total Correct	/25	/25	/25
Percent			

Word	Date	Date	Date
Word			
nor			
oar			
par			
pear			
peer			
poor			
purr			
scar			
share			
sir			
snore			
spar			
spur			
stare			
steer			
stir			
store			
sure			
tar			
there			
tore			
wear			
wore			
year			
your			
Total Correct	/25	/25	/25
Percent			

Student Name:	
---------------	--

## FINAL R WORDS: MULTI-SYLLABLE

Word	Date	Date	Date
word			
appear			
before			
better			
bother			
center			
chapter			
chopper			
cider			
computer			
danger			
daughter			
dipper			
doctor			
enter			
father			
feather			
feature			
hanger			
happier			
heater			
ignore			
joker			
laughter			
matter			
measure			
Total Correct	/25	/25	/25
Percent			

Word	Date	Date	Date
word			
meter			
mother			
motor			
neighbor			
offer			
other			
paper			
pointer			
power			
scatter			
shatter			
singer			
speaker			
spider			
sticker			
sugar			
super			
thinner			
tiger			
timer			
tower			
under			
voter			
water			
weather			
Total Correct	/25	/25	/25
Percent			

Student Name:				

## RECURRING R WORDS

Word	Date	Date	Date
word			
career			
character			
earlier			
eraser			
everywhere			
racehorse			
racer			
rafter			
raiders			
railroad			
rancher			
ranger			
rapper			
rarely			
raspberry			
rather			
razor			
reader			
rearing			
rearrange			
record			
recorder			
recreation			
register			
remember			
Total Correct	/25	/25	/25
Percent			

Word	Date	Date	Date
word			
renter			
repair			
report			
reporter			
rescuer			
reservation			
reserve			
resource			
responder			
reverberate			
reverse			
reward			
rewrote			
rhymer			
ringworm			
roar			
roofer			
rooster			
rosier			
ruler			
rumor			
rustier			
wrapper			
wrecker			
writer			
Total Correct	/25	/25	/25
Percent			

Student Name:
---------------

# R-BLEND WORDS

Word	Date	Date	Date
Word			
branch			
brave			
break			
breeze			
bright			
bring			
brought			
brown			
Craig			
crash			
crawl			
crayon			
cross			
crow			
crowd			
drain			
dream			
dress			
drink			
drip			
drive			
drop			
dry			
Frank			
free			
Total Correct	/25	/25	/25
Percent			

Word	Date	Date	Date
word			
fry			
freedom			
freeze			
fruit			
grades			
grass			
great			
green			
grew			
grill			
ground			
group			
grow			
pride			
prize			
proof			
proud			
track			
train			
tray			
trick			
true			
trunk			
trust			
try			
Total Correct	/25	/25	/25
Percent			

Student Name:
---------------

## INITIAL R PHRASES

Phrase	Date	Date	Date
Piliase			
a boy named <b>Ricky</b>			
eat some <b>rice</b>			
race to the finish			
take a <b>rest</b>			
running fast			
a blue <b>rattle</b>			
real gold			
riding a camel			
read a book			
pink <b>roses</b>			
rip the cloth			
soft <b>rabbits</b>			
on the <b>radio</b>			
buy a <b>rowboat</b>			
repeat that			
write the alphabet			
wreck his knee			
wrestling on TV			
TV remote			
in the <b>rain</b>			
read the book			
an old <b>rag</b>			
rainbow in the sky			
ring the bell			
recycle glass			
Total Correct	/25	/25	/25
Percent			

# MEDIAL R PHRASES

Phrase	Date	Date	Date
Piliase			
a <b>furry</b> cat			
maybe <b>tomorrow</b>			
a blue <b>parrot</b>			
blueberry plants			
<b>borrow</b> my shoes			
narrow alley			
scary movies			
a lot of <b>courage</b>			
terrific idea			
loud <b>snoring</b>			
feeling <b>weary</b>			
hot <b>cherry</b> pie			
carry a load			
terrible headache			
yellow <b>canary</b>			
Larry's wife			
around the house			
big <b>hurricane</b>			
pirate's ship			
pink <b>geranium</b>			
hairy dog			
cheery note			
shot an <b>arrow</b>			
sing like a <b>parakeet</b>			
hearing aid			
Total Correct	/25	/25	/25
Percent			

## FINAL R PHRASES

Phrase	Date	Date	Date
Piliase			
in the <b>air</b>			
stare at him			
go to the <b>fair</b>			
pink <b>hair</b> bow			
wear a coat			
fur coat			
with <b>her</b>			
a cat's <b>purr</b>			
best <b>teacher</b>			
do a <b>favor</b>			
hello, <b>sir</b>			
<b>stir</b> the pot			
near my home			
use a <b>spear</b>			
fear of snakes			
clear the table			
<b>star</b> in the sky			
last <b>year</b>			
<b>jar</b> of peaches			
<b>far</b> away			
in the <b>car</b>			
at the <b>store</b>			
want some <b>more</b>			
a new <b>tire</b>			
jump <b>higher</b>			
Total Correct	/25	/25	/25
Percent			

Student Name:		
---------------	--	--

## R-BLEND PHRASES

Phrase	Date	Date	Date
Piliase			
blue <b>crayon</b>			
<b>crying</b> baby			
in a <b>crowd</b>			
crazy dancing			
<b>draw</b> a cat			
can't <b>drive</b>			
dropped the ball			
<b>try</b> again			
trade places			
on a <b>train</b>			
always <b>true</b>			
loaf of <b>bread</b>			
silly <b>prank</b>			
no <b>proof</b>			
fried potatoes			
set them <b>free</b>			
good <b>friend</b>			
graceful dancing			
growing some plants			
green leaves			
don't <b>grab</b>			
a <b>bright</b> light			
<b>bring</b> a pen			
<b>broken</b> dish			
<b>breezy</b> day			
Total Correct	/25	/25	/25
Percent			

Student Name:		
---------------	--	--

## INITIAL R SENTENCES

Sentence	Date	Date	Date
Sentence			
Pablo <b>runs</b> fast.			
Rice is tasty.			
Let's <b>race</b> to the finish line.			
Show me his <b>room</b> .			
I like cookies with <b>raisins</b> .			
Give the <b>rattle</b> to the baby.			
The phone is <b>ringing</b> .			
Put the <b>relish</b> on the hot dog.			
Did you <b>read</b> that book?			
Roses smell good.			
They <b>roasted</b> the chicken.			
Rabbits feel soft.			
Don't play the <b>radio</b> , please.			
We can sit in the <b>rowboat</b> .			
Repeat what I say.			
<b>Write</b> the whole alphabet.			
He <b>wrecked</b> his dad's toolbox.			
Do you know how to <b>wrestle</b> ?			
I can't find the <b>remote</b> .			
His <b>relatives</b> will come tonight.			
Uncle <b>Ryan's</b> house is old.			
Use a <b>rag</b> to wipe it up.			
The <b>robin</b> built a nest.			
What a beautiful <b>rainbow</b> !			
I love to walk in the <b>rain</b> .			
Total Correct	/25	/25	/25
Percent			

Student Name:		

## MEDIAL R SENTENCES

Sentence	Date	Date	Date
Sentence			
Let's <b>carry</b> it to the table.			
May I <b>borrow</b> a pencil?			
My <b>parrot</b> is blue and yellow.			
Tomorrow is a school day.			
Eat some <b>carrots.</b>			
She is a <b>terrific</b> mom.			
The <b>pirate</b> sailed his ship.			
They will <b>arrive</b> tonight.			
That alley is quite <b>narrow</b> .			
Mom will <b>borrow</b> some eggs.			
The <b>hurricane</b> has passed.			
Kangaroos can hop.			
She lives in South <b>Carolina</b> .			
Dean's <b>parents</b> have a boat.			
That was <b>very</b> nice of you.			
Who is on the <b>jury</b> ?			
The dog <b>buried</b> the bone.			
Dad is <b>snoring</b> loudly.			
Let's sit on the <b>terrace</b> .			
The <b>barrel</b> was filled with seeds.			
I love <b>cherry</b> pie.			
They picked <b>blueberries</b> today.			
I am <b>sorry</b> that you feel sick.			
We will fly to <b>Paris</b> at noon.			
She lost the gold <b>earring</b> .			
Total Correct	/25	/25	/25
Percent			

Student Name:				

## FINAL R SENTENCES

Sentence		Date	Date
Sentence			
I want some <b>more</b> , please.			
He has <b>four</b> dogs.			
I like <b>your</b> outfit.			
Does he always <b>snore</b> ?			
I want to go to the <b>fair</b> .			
I ate a <b>pear</b> at lunch.			
It is not polite to <b>stare</b> .			
Let's take his <b>car</b> .			
Open the <b>jar</b> of pickles.			
He lives <b>far</b> away.			
I hate the smell of <b>tar</b> .			
He climbed <b>higher</b> than anyone.			
Tom bought a new <b>tire</b> .			
We have a <b>buyer</b> for the house.			
We will leave in an <b>hour</b> .			
I need to take a <b>shower</b> .			
Listen to the cat <b>purr</b> .			
Give it to <b>her</b> .			
My <b>teacher</b> is nice.			
Don't use too much <b>sugar</b> .			
The cat's <b>fur</b> is smooth.			
They <b>were</b> finally finished.			
She wished on a <b>star</b> .			
Hang the towel on the <b>bar</b> .			
I want a pink <b>flower</b> .			
Total Correct	/25	/25	/25
Percent			

Student Name:	

## R-BLEND SENTENCES

Sentence	Date	Date	Date
Sentence			
<b>Drive</b> below the speed limit.			
I just felt a <b>drop.</b>			
Lisa likes to <b>draw</b> cats.			
Go down to the <b>tracks</b> .			
Put the lights on the <b>tree</b> .			
Try to sleep now.			
We feel so <b>proud</b> of you.			
My cat won second <b>prize</b> .			
The <b>crow</b> stole my necklace.			
Use the <b>crosswalk</b> .			
Maya likes <b>green</b> shoes.			
I like to <b>grow</b> plants.			
We <b>grew</b> huge tomatoes.			
That is a <b>great</b> idea.			
It's time to mow the <b>grass</b> .			
One inch of snow is on the <b>ground</b> .			
My toes feel <b>frozen</b> .			
I have a yellow <b>crayon</b> .			
Eat more <b>fruit</b> .			
He hates <b>brown</b> suits.			
My bike is <b>broken</b> .			
<b>Bring</b> home a pizza tonight.			
She is so <b>brave</b> .			
Break the stick in half.			
The <b>bright</b> sun was in my eyes.			
Total Correct	/25	/25	/25
Percent			

Student Name:		
---------------	--	--

## SOUND

Word	Date	Date	Date
Word			
Total Correct			
Percent			

Word	Date	Date	Date
word			
Total Correct			
Percent			

Name:_					
	Name:_	Name:	Name:	Name:	Name:

#### SOUND

Sentence	Date	Date	Date
Sentence			
Total Correct			
Percent			
reiteiit			

Student Name:		
---------------	--	--

#### WORD BANK: INITIAL R WORDS ONE SYLLABLE

1.	race
2.	rack
3.	raft
4.	rag
5.	rage
6.	raid
7.	rail
8.	rain
9.	raise
10.	rake
11.	ram
12.	ramp
13.	ran
14.	ranch
15.	rang
16.	range
17.	rank
18.	rash
19.	rat
20.	rate
21.	rave
	raw
23.	ray
24.	reach

25. read 26. real

27. reap28. red29. reed30. reef

וווא	IAL K	MC
31.	rent	
32.	rest	
33.	rhym	e
34.		
35.	rice	
36.	rich	
37.	Rick	
38.	ride	
39.	ridge	
40.	rig	
41.	right	
42.	rim	
43.	rind	
44.	ring	
45.	rink	
46.	rinse	
47.	rip	
48.	ripe	
49.	rise	
50.	road	
51.	roam	
52.	roar	
53.	roast	
54.	Rob	
55.	robe	
56.	rock	
57.	rod	
58.	roll	
59.	Rome	9
60.	roof	

62. 63. 64. 65. 66. 67. 68. 70. 71. 72. 73. 74. 75. 76. 77.	roost rope rose rot rough round route row Roy rub rude rug rule run rung runt rush rust
	-
73.	rug
	rut
	rye
	wrap
	wreath
84.	wreck
	wren
86.	wrench
87.	wring
88.	wrist
89. 90.	write
90.	wrote

#### WORD BANK: INITIAL R WORDS MULTI-SYLLABLE

- 1. rabbit
- 2. radio
- 3. raging
- 4. rainbow
- 5. raincoat
- 6. rainfall
- 7. raisin
- 8. rally
- 9. ramble
- 10. rapid
- 11. rascal
- 12. rating
- 13. rattle
- 14. reaching
- 15. reading
- 16. ready
- 17. realize
- 18. really
- 19. reason
- 20. rebate
- 21. recent
- 22. reckless
- 23. recommend
- 24. recount
- 25. recycle
- 26. ready
- 27. redeem
- 28. reduce
- 29. redwood
- 30. refund

- 31. refuse
- 32. regal
- 33. reject
- 34. relate
- 35. relative
- 36. relay
- 37. relief
- 38. relish
- 39. rental
- 40. repaint
- 41. repay
- 42. rescue
- 43. rested
- 44. restful
- 45. resting
- 46. result
- 47. retain 48. review
- 49. rhino
- 50. rhyming
- 51. rhythm
- 52. riding
- 53. rigid
- 54. ringing
- 55. ripen
- 56. ripping
- 57. roaches
- 58. roasted
- 59. roasting
- 60. Robbie

- 61. robin
- 62. robot
- 63. robust
- 64. rocket
- 65. rocky
- 66. rodent
- 67. rodeo
- 68. rolling
- 69. rooftop
- 70. rooting
- 71. roping
- 72. rosebud
- 73. Rosie
- 74. rotate
- 75. rotten
- 76. rotting
- 77. routine
- 78. rowboat
- 79. rowing
- 80. rudely
- 81. ruling
- 82. running
- 83. rusty
- 84. wrapping
- 85. wrecking
- 86. wrestle
- 87. wrinkle
- 88. wristband
- 89. writing
- 90. written

#### WORD BANK: MEDIAL R WORDS

1.	around
2.	arrive
3.	arriving
4.	arrow
5.	baring
6.	baritone
7.	baron
8.	barracks
9.	barrel
10.	Barry
11.	bedroom
12.	berries
13.	boring
14.	borrow
15.	buried
16.	burrow
17.	canary
18.	caravan
19.	caribou
20.	caring
	carnival
22.	carol

23. carpet 24. carriage

25. carrot

26. carry 27. carrying

28. carton 29. celery

30. cereal

	chariot
32.	charity
33.	,
	cherry
35.	chorus
	daring
37.	dishrag
38.	earring
39.	fairy
40.	ferret
41.	ferry
42.	furrow
43.	furry
44.	Gary
45.	geranium
	hairy
47.	hero
48.	hooray
	horrible
	hurricane
	hurry
	January
	Jerry
	jury
	lariat
	Larry
	Laura
	majority
59	marriage
	merry
55.	,

61. minority 62. moral 63. mushroom 64. narrow 65. orange 66. Paris 67. parrot 68. pirate 69. pouring 70. scaring 71. scary 72. sharing 73. Sherry 74. slippery 75. snoring 76. sorry 77. staring 78. starry 79. stingray 80. story 81. surround 82. tearing 83. terrace 84. terrible 85. terrific 86. Terry 87. tomorrow 88. tornado 89. Tyra 90. watery

#### WORD BANK: FINAL R WORDS ONE SYLLABLE

- 1. air
- 2. are
- 3. bar
- 4. bear
- 5. blur
- 6. bore
- 7. burr
- 8. car
- 9. care
- 10. chair
- 11. char
- 12. cheer
- 13. choir
- 14. chore
- 15. clear
- 16. core
- 17. dare
- 18. deer 19. door
- 20. ear
- 21. fair
- 22. far
- 23. fear
- 24. flare
- 25. floor
- 26. four
- 27. fur
- 28. gear 29. glare
- 30. gore

- 31. hair
- 32. her
- 33. here
- 34. hour
- 35. jar
- 36. jeer
- 37. lore
- 38. mar
- 39. mare
- 40. mere
- 41. more
- 42. near
- 43. nor
- 44. oar
- 45. par
- 46. pear
- 47. peer 48. poor
- 49. pure
- 50. purr
- 51. scar
- 52. scare
- 53. score
- 54. share
- 55. sheer
- 56. shore
- 57. sir
- 58. slur
- 59. snare
- 60. sneer

- 61. snore
- 62. sore
- 63. sour
- 64. spar
- 65. spare
- 66. spear
- 67. spur
- 68. square
- 69. star
- 70. stare
- 71. steer
- 72. stir
- 73. store
- 74. sure
- 75. swear
- 76. tar
- 77. tear
- 78. there
- 79. tier
- 80. tire
- 81. tore
- 82. tour
- 83. veer
- 84. war
- 85. wear
- 86. were
- 87. we're
- 88. wore
- 89. year
- 90. your

#### WORD BANK: FINAL R WORDS MULTI-SYLLABLE

- 1. afar
- 2. affair
- 3. after
- 4. appear
- 5. author
- 6. banter
- 7. before
- 8. better
- 9. bother
- 10. center
- 11. chapter
- 12. chatter
- 13. chopper
- 14. cider
- 15. cloudier
- 16. computer
- 17. danger
- 18. daughter
- 19. dipper
- 20. disappear
- 21. doctor
- 22. engineer
- 23. enter
- 24. entire
- 25. ever
- 26. father
- 27. fatter
- 28. feather
- 29. feature
- 30. flatter

- 31. flower
- 32. ginger
- 33. hanger
- 34. happier
- 35. heater
- 36. hotter
- 37. ignore
- 38. insure
- 39. joker
- 40. labor 41. laughter
- 42. lavender
- 43. liver
- 44. lower
- 45. maker
- 46. matter
- 47. measure 48. mister
- 49. mother
- 50. motor
- 51. nature
- 52. neighbor
- 53. occur
- 54. offer
- 55. officer
- 56. other
- 57. odor
- 58. paper
- 59. pleasure
- 60. pointer

- 61. poker
- 62. power
- 63. scatter
- 64. scholar
- 65. shatter
- 66. shower 67. signature
- 68. singer
- 69. sister
- 70. sleeper
- 71. sneaker
- 72. speaker
- 73. spider
- 74. splatter
- 75. sticker
- 76. sugar
- 77. super
- 78. theater
- 79. tiger
- 80. timer
- 81. tower
- 82. under
- 83. upper
- 84. viper
- 85. voter
- 86. water
- 87. weather
- 88. wiper
- 89. wiser
- 90. younger

#### WORD BANK: R-BLEND WORDS

- 1. brain
- 2. branch
- 3. brave
- 4. brawl
- 5. break
- 6. breathe
- 7. breeze
- 8. bright
- 9. bring
- 10. broken
- 11. brought
- 12. brown
- 13. Chris
- 14. crab
- 15. Craig
- 16. crash
- 17. crawl18. crayon
- 19. crazed
- 20. crazy
- 21. creepy
- 22. crimp
- 23. cringe
- 24. cross
- 25. crow
- 26. crowd
- 27. cruel
- 28. crunchy
- 29. drain
- 30. drawl

- 31. dream
- 32. dress
- 33. dribble
- 34. drift
- 35. drill
- 36. drink
- 37. drip
- 38. drippy
- 39. drive
- 40. driveway
- 41. droop
- 42. drop
- 43. dry
- 44. France
- 45. Frank
- 46. free
- 47. freedom
- 48. freeze
- 49. fresh
- 50. Friday 51. frighten
- 52. frozen
- 53. fruit
- 54. fry
- 55. grades
- 56. grass
- 57. graze
- 58. greasy
- 59. great
- 60. green

- 61. greetings
- 62. grew
- 63. grill
- 64. grind
- 65. ground
- 66. group
- 67. grow
- 68. practice
- 69. praise
- 70. pray
- 71. present
- 72. price
- 73. pride
- 74. print
- 75. prize
- 76. profit
- 77. proof
- 78. proud
- 79. prowl 80. trace
- 81. track
- OI. Hack
- 82. train
- 83. tray
- 84. treetop
- 85. trick
- 86. trip
- 87. true
- 88. trunk
- 89. trust
- 90. trying

#### READING LIST: INITIAL R WORDS ONE SYLLABLE

- 1. race 18. rent 35. roost
- 2. rack 19. rest 36. root
- 3. raft 20. rib 37. rope
- 4. rag 21. rice 38. rose .
- 5. rage 22. rich 39. rough
- 6. rain 23. ride 40. round
- 7. raise 24. right 41. route
- 8. rake 25. rim 42. row
- 9. ram 26. ring 43. rug
- 10. ran 27. rinse 44. run
- 11. ranch 28. rip 45. runt
- 12. rang 29. ripe 46. rye
- 13. rat 30. road 47. wrap
- 14. rate 31. roast 48. wreath
- 15. reach 32. robe 49. wreck
- 16. read 33. rock 50. wrench
- 17. red 34. roof

#### READING LIST: INITIAL R WORDS MULTI-SYLLABLE

- 1. rabbit
- 2. radio
- 3. rainbow
- 4. rainfall
- 5. raisin
- 6. rapid
- 7. rascal
- 8. rating
- 9. ratings
- 10. reaching
- 11. reading
- 12. ready
- 13. realize
- 14. reason
- 15. recent
- 16. reckless
- 17. recount

- 18. recycle
- 19. reduce
- 20. refuse
- 21. regal
- 22. rental
- 23. rested
- 24. resting
- 25. review
- 26. rhythm
- 27. riding
- 28. ringing
- 29. ripen
- 30. ripples
- 31. roasted
- 32. Robbie
- 33. robot
- 34. robust

- 35. rodent
- 36. rodeo
- 37. rolling
- 38. rooting
- 39. rosebud
- 40. Rosie
- 41. rotten
- 42. rowing
- 43. rudely
- 44. running
- 45. rusty
- 46. wrapping
- 47. wrecking
- 48. wrestle
- 49. wrinkle
- 50. writing

#### READING LIST: MEDIAL R WORDS

1. around	18. cherry	35. pouring
2. arrive	19. fairy	36. scaring
3. arrow	20. furrow	37. scary
4. barracks	21. furry	38. sharing
5. barrel	22. Gary	39. Sherry
6. Barry	23. geranium	40. snoring
7. berries	24. hairy	41. sorry
8. boring	25. horrible	42. surround
9. borrow	26. hurricane	43. tearing
10. buried	27. January	44. terrace
11. Cairo	28. jury	45. terrible
12. canary	29. merry	46. terrific
13. caring	30. narrow	47. tomorrow
14. carpet	31. Paris	48. tornado
15. carrot	32. parrot	49. Tyrone

50. weary

33. pirate

34. porridge

16. carry

17. carrying

#### READING LIST: FINAL R WORDS ONE SYLLABLE

- 1. air
- 2. bar
- 3. bear
- 4. bore
- 5. burr
- 6. care
- 7. chair
- 8. chore
- 9. core
- 10. dare
- 11. deer
- 12. door
- 13. ear
- 14. fair
- 15. far
- 16. four
- 17. fur

- 18. gear
- 19. hair
- 20. hear
- 21. her
  - 22. jar
  - 23. mare
- 24. more
- 25. near
  - 26. nor
  - 27. oar
  - 28. par
  - 29. pear
  - 30. peer
  - 31. poor
  - 32. purr
  - 33. scar
  - 34. share

- 35. sir
- 36. snore
- 37. spar
- 38. spur
- 39. stare
- 40. steer
- 41. stir
- 42. store
- 43. sure
- 44. tar
- 45. there
- 46. tore
- 47. wear
- 48. wore
- 49. year
- 50. your

#### READING LIST: FINAL R WORDS MULTI-SYLLABLE

1. appear	18. hanger	35. scatter
2. before	19. happier	36. shatter
3. better	20. heater	37. singer
4. bother	21. ignore	38. speaker
5. center	22. joker	39. spider
6. chapter	23. laughter	40. sticker
7. chopper	24. matter	41. sugar
8. cider	25. measure	42. super
9. computer	26. meter	43. thinner
10. danger	27. mother	44. tiger
11. daughter	28. motor	45. timer
12. dipper	29. neighbor	46. tower
13. doctor	30. offer	47. under
14. enter	31. other	48. voter
15. father	32. paper	49. water
16. feather	33. pointer	50. weather

17. feature 34. power

#### READING LIST: RECURRING R WORDS

	1. career	18.	reader	35.	reverberate
,	2. character	19.	rearing	36.	reverse
	3. earlier	20.	rearrange	37.	reward
4	4. eraser	21.	record	38.	rewrote
	5. everywhere	22.	recorder	39.	rhymer
	6. racehorse	23.	recreation	40.	ringworm
•	7. racer	24.	register	41.	roar
	8. rafter	25.	remember	42.	roofer
	9. raiders	26.	renter	43.	rooster
1	0. railroad	27.	repair	44.	rosier
1	1. rancher	28.	report	45.	ruler
1	2. ranger	29.	reporter	46.	rumor
1	3. rapper	30.	rescuer	47.	rustier
1	4. rarely	31.	reservation	48.	wrapper
1.	5. raspberry	32.	reserve	49.	wrecker
1	6. rather	33.	resource	50.	writer
1	7. razor	34.	responder		

# READING LIST: R-BLEND WORDS

branch	18. dress	35. grill
brave	19. drink	36. ground
break	20. drip	37. group
breeze	21. drive	38. grow
bright	22. drop	39. pride
bring	23. dry	40. prize
brought	24. Frank	41. proof
brown	25. free	42. proud
Craig	26. fry	43. track
crash	27. freedom	44. train
crawl	28. freeze	45. <b>tray</b>
crayon	29. fruit	46. trick
cross	30. grades	47. true
crow	31. grass	48. trunk
crowd	32. great	49. trust
drain	33. green	50. try
	brave break breeze bright bring brought brown Craig crash crawl crayon cross crow crowd	brave 19. drink break 20. drip breeze 21. drive bright 22. drop bring 23. dry brought 24. Frank brown 25. free Craig 26. fry crash 27. freedom crawl 28. freeze crayon 29. fruit cross 30. grades crow 31. grass crowd 32. great

17. dream 34. grew

# READING LIST: INITIAL R PHRASES

- 1. a boy named Ricky
- 2. eat some rice
- 3. race to the finish
- 4. take a rest
- 5. running fast
- 6. a blue rattle
- 7. **real** gold
- 8. riding a camel
- 9. read a book
- 10. pink roses
- 11. rip the cloth
- 12. soft rabbits
- 13. on the radio
- 14. buy a rowboat
- 15. **repeat** that
- 16. write the alphabet
- 17. wreck his knee
- 18. wrestling on TV
- 19. TV remote
- 20. in the rain
- 21. **read** the book
- 22. an old rag
- 23. rainbow in the sky
- 24. **ring** the bell
- 25. recycle glass

# READING LIST: MEDIAL R PHRASES

- 1. a furry cat
- 2. maybe tomorrow
- 3. a blue parrot
- 4. blueberry plants
- 5. **borrow** my shoes
- 6. **narrow** alley
- 7. **scary** movies
- 8. a lot of courage
- 9. **terrific** idea
- 10. loud snoring
- 11. feeling weary
- 12. hot cherry pie
- 13. carry a load
- 14. **terrible** headache
- 15. yellow canary
- 16. Larry's wife
- 17. around the house
- 18. big hurricane
- 19. **pirate's** ship
- 20. pink geranium
- 21. **hairy** dog
- 22. cheery note
- 23. shot an **arrow**
- 24. sing like a parakeet
- 25. **hearing** aid

# READING LIST: FINAL R PHRASES

- 1. in the air
- 2. stare at him
- 3. go to the fair
- 4. pink hair bow
- 5. wear a coat
- 6. **fur** coat
- 7. with her
- 8. a cat's purr
- 9. best **teacher**
- 10. do a favor
- 11. hello, sir
- 12. **stir** the pot
- 13. **near** my home
- 14. use a **spear**
- 15. **fear** of snakes
- 16. **clear** the table
- 17. **star** in the sky
- 18. last **year**
- 19. jar of peaches
- 20. **far** away
- 21. in the car
- 22. at the **store**
- 23. want some more
- 24. a new tire
- 25. jump higher

# READING LIST: R-BLEND PHRASES

- 1. blue crayon
- 2. **crying** baby
- 3. in a crowd
- 4. crazy dancing
- 5. **draw** a cat
- 6. can't drive
- 7. **dropped** the ball
- 8. **try** again
- 9. **trade** places
- 10. on a train
- 11. always true
- 12. loaf of bread
- 13. silly prank
- 14. no proof
- 15. **fried** potatoes
- 16. set them **free**
- 17. good friend
- 18. graceful dancing
- 19. growing some plants
- 20. green leaves
- 21. don't grab
- 22. a **bright** light
- 23. **bring** a pen
- 24. broken dish
- 25. **breezy** day

# READING LIST: INITIAL R SENTENCES

- 1. Pablo runs fast.
- 2. Rice is tasty.
- 3. Let's **race** to the finish line.
- 4. Show me his room.
- 5. I like cookies with **raisins**.
- 6. Give the rattle to the baby.
- 7. The phone is **ringing**.
- 8. Put the **relish** on the hot dog.
- 9. Did you **read** that book?
- 10. Roses smell good.
- 11. They **roasted** the chicken.
- 12. Rabbits feel soft.
- 13. Don't play the **radio**, please.
- 14. We can sit in the rowboat.
- 15. Repeat what I say.
- 16. Write the whole alphabet.
- 17. He wrecked his dad's toolbox.
- 18. Do you know how to wrestle?
- 19. I can't find the **remote**.
- 20. His relatives will come tonight.
- 21. Uncle **Ryan's** house is old.
- 22. Use a **rag** to wipe it up.
- 23. The **robin** built a nest.
- 24. What a beautiful rainbow!
- 25. I love to walk in the rain.

# READING LIST: MEDIAL R SENTENCES

- 1. Let's **carry** it to the table.
- 2. May I **borrow** a pencil?
- 3. My **parrot** is blue and yellow.
- 4. Tomorrow is a school day.
- 5. Eat some **carrots**.
- 6. She is a **terrific** mom.
- 7. The **pirate** sailed his ship.
- 8. They will arrive tonight.
- 9. That alley is quite **narrow**.
- 10. Mom will **borrow** some eggs.
- 11. The hurricane has passed.
- 12. Kangaroos can hop.
- 13. She lives in South Carolina.
- 14. Dean's **parents** have a boat.
- 15. That was **very** nice of you.
- 16. Who is on the **jury**?
- 17. The dog buried the bone.
- 18. Dad is **snoring** loudly.
- 19. Let's sit on the **terrace**.
- 20. The **barrel** was filled with seeds.
- 21. I love **cherry** pie.
- 22. They picked **blueberries** today.
- 23. I am **sorry** that you feel sick.
- 24. We will fly to **Paris** at noon.
- 25. She lost the gold earring.

# READING LIST: FINAL R SENTENCES


- 1. I want some **more**, please.
- 2. He has **four** dogs.
- 3. I like **your** outfit.
- 4. Does he always **snore**?
- 5. I want to go to the **fair**.
- 6. I ate a **pear** at lunch.
- 7. It is not polite to **stare**.
- 8. Let's take his car.
- 9. Open the **jar** of pickles.
- 10. He lives far away.
- 11. I hate the smell of tar.
- 12. He climbed higher than anyone.
- 13. Tom bought a new tire.
- 14. We have a **buyer** for the house.
- 15. We will leave in an hour.
- 16. I need to take a **shower**.
- 17. Listen to the cat purr.
- 18. Give it to her.
- 19. My teacher is nice.
- 20. Don't use too much sugar.
- 21. The cat's **fur** is smooth.
- 22. They were finally finished.
- 23. She wished on a **star**.
- 24. Hang the towel on the bar.
- 25. I want a pink **flower**.

### READING LIST: R-BLEND SENTENCES

- 1. **Drive** below the speed limit.
- 2. I just felt a **drop.**
- 3. Lisa likes to **draw** cats.
- 4. Go down to the tracks.
- 5. Put the lights on the **tree**.
- 6. **Try** to sleep now.
- 7. We feel so **proud** of you.
- 8. My cat won second **prize**.
- 9. The **crow** stole my necklace.
- 10. Use the crosswalk.
- 11. Maya likes green shoes.
- 12. I like to **grow** plants.
- 13. We **grew** huge tomatoes.
- 14. That is a great idea.
- 15. It's time to mow the grass.
- 16. One inch of snow is on the **ground**.
- 17. My toes feel frozen.
- 18. I have a yellow crayon.
- 19. Eat more **fruit**.
- 20. He hates **brown** suits.
- 21. My bike is **broken**.
- 22. Bring home a pizza tonight.
- 23. She is so brave.
- 24. **Break** the stick in half.
- 25. The **bright** sun was in my eyes.

# SPEEDY R WORDS

DIRECTIONS: Have the student name the pictures as quickly as possible for one minute. The child repeats the list as many times as needed until the SLP says "STOP". Record the number of correct responses in one minute and encourage the student to "beat the score" on subsequent trials.



NAME:\_\_\_\_

Date			
Number of correct words			

# GAMES AND HOMEWORK



### 5-MINUTE GAMES FOR THERAPY

The games in this section can be used to add variety to the drill session. It is recommended that the child say a word, phrase or sentence several times when taking a turn in order to maximize the number of responses in each session. The games can be played in an individual session with the SLP as the second player.

### GOTCHA

A simple game can be played using picture cards for each sound. Many companies offer decks of cards of selected phonemes, and these work well for this activity. Place a sticker on one card which becomes the "Gotcha" card. Shuffle the cards and take turns drawing the cards from the pile. Have the child name ALL of the pictures. The person who gets the "Gotcha" card wins the game. This game can be played several times in one therapy session.

### TOWERS

Approximately 25 one inch wooden blocks are needed for this activity. For each correct response or repetition the child gets one block. As he earns each subsequent block, he places it on top of the previous blocks, building a tall tower. At some point, usually after about 12 or 15 blocks, the tower will fall over and CRASH. The student then starts again with one block. A careful, steady hand can produce a tower of 20 blocks or more before the inevitable, loud CRASH.

### **LINKS**

Use plastic links from children's toy sets or kits. Correct responses earn links which are snapped together to produce a colorful chain. At the end of the session the children compare the length of their chains, or the chains can be measured and the length recorded onto a chart mounted in the classroom.

### **BUILDING TOYS**

(Legos<sup>®</sup>/Tinker Toys<sup>®</sup>)

Each correct response earns the responding child one building block. Allow a few minutes at the end of the session for the child to assemble the pieces any way he likes before returning them to the box.

### GET RICH QUICK

Place plastic coins (play money) in a cloth bag. Use nail polish to paint some of the coins red (one red coin for every 12 or 15 coins.) A red coin means BANKRUPTCY. Players say a word, phrase or sentence for a determined number of times and then draw a coin. The face value of the coin indicates its value. If a player draws a red coin they go bankrupt and must put all their coins back in the bag. They may draw another coin after their next successful turn.

Students hold on to their coins and tally their value at the end of the session. The winner is the person with the most money at the end. This game can also be played in an individual session with the SLP as the second player.

### ZAP!

For each of the sounds your students are working on you will need one empty medicine bottle and 25-30 Popsicle sticks. Using a marker, write one speech word on each stick. For every 15 sticks, mark one stick ZAP! Place the sticks, word-side down, into the pill bottle. Players take turns pulling a stick out of the bottle. They read the word and must either use it in a sentence or say the word several times. They get to keep the stick. If the player draws a stick that says ZAP!, they must put all their sticks back and start over. The one with the most sticks at the end of the session is the winner.

### TICKETS

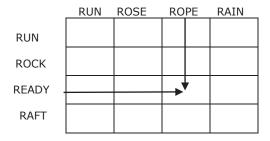
Give the students a ticket (left-over carnival tickets or just scraps of paper) for every 5 or 10 responses. At the end of the session have them write their name on each ticket they have earned. Deposit the tickets into a large communal jar. At the end of the month/marking period/semester, have a drawing for a prize.

### STEP IT UP



On a file folder or piece of tag board draw a set of at least 10 steps. Give the child a chip or pawn. For every 5 words in a row said correctly he can move his chip up one step. For each mistake, the student moves down one step. The challenge is to reach the top before the session is over.

### TIC TAC WORDS



This game is played like Tic Tac Toe, but it takes FOUR IN A ROW to win. To earn a space a student must combine two selected words into one sentence. A player chooses one word from those going ACROSS the grid, and one word from those going DOWN the grid. If he can use both words correctly in a sentence, articulating both words appropriately, the student puts his mark (**X** or **O**) in the square where the selected row and column intersect. In the example above the player earned a space by combining "READY" and "ROPE" in one sentence. (e.g.: "Are you ready to tie the rope?")

The second player then selects his words, says his sentence and records his mark. The first player to place his mark in 4 boxes in a row (vertically, horizontally or diagonally) wins the game. Additionally, if a player puts their mark in each of the four corners, that could also be considered a win.

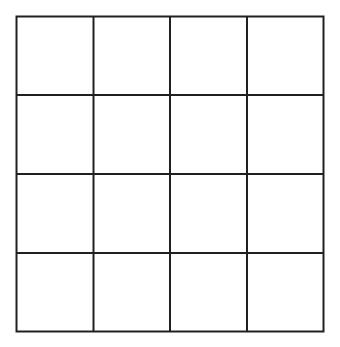
Prepare the grids ahead and laminate the individual game boards. If the students mark their squares with crayons or washable markers, the marks can wiped off and the grids reused. Separate grids could be prepared with words using a variety of speech sounds (for example: L+TH; S+SH; R+S) or using only one sound, as in the example above.

### GOOD SPEECH SCORE SHEETS

The grid sheet for this game is provided in the manual. At the bottom of each column add a happy face or other symbol (star, crown, dollar sign.) Run off one chart for each student. The chart can be used for several rounds of this activity.

Give the student a stamper, a marker-like tool that has a symbol on the bottom that can be stamped onto paper. Each time the child produces a correct response, he may stamp one square starting at the top of one column, working towards the bottom. When the last square in a column is completed, a small reward should be provided: a sticker, a token, school (play) money. The score sheets can be used for several sessions.

# TIC TAC WORDS



# GOOD SPEECH SCORE SHEET

N	ame:														
	$\odot$	$\odot$	$\odot$	$\odot$	<u></u>	$\odot$	(()	$\odot$	$\odot$						

# ENVELOPE GAMES!





A selection of games and directions is included on the following pages. These games can be adapted to target a word, phrase or sentence and are designed to elicit a large number of responses in a short time.

### **Instructions for Assembling the Games**

- Copy the game two or more times on card stock, or copy and paste on construction paper.
- Cut the cards apart and store in a 4 X 6 manila envelope.
- The directions for each game can be cut and pasted to the front of the envelope.
- If desired, laminate the game cards and envelope to limit wear and tear.

The responses for the envelope games can be at the word, phrase or sentence level. For instance, when playing the *Rabbit* game the responses can be as follows:

WORD: "A rabbit"

• PHRASE: "A soft rabbit"

SENTENCE: "The rabbit can hop."

Students also enjoy creating their own sentences, often the sillier the better!

To challenge the student at the sentence level and to provide a variety of responses, techniques from the <u>Expanding Expression Tool</u>\* can be incorporated into the game. After selecting a card, the student can describe the object using the following format:

**GROUP:** A <u>rabbit</u> is an animal. **WHAT DOES IT DO:** A <u>rabbit</u> can hop.

WHAT DOES IT LOOK LIKE: The <u>rabbit</u> is brown and white.

PARTS: The rabbit has long ears and a fluffy tail.

WHERE: A rabbit lives in a hutch.

WHAT DO I KNOW: Rabbits like to eat carrots.

\*Expanding Expression Tool: A Multi-sensory Approach for Improved Oral and Written Language by Sara Smith (expandingexpression.com)

The envelope games consist of several stimulus pictures focusing on specific sounds and one "target" card which will determine the outcome of the game. The "target" card for the game may be a WINNER or a LOSER, depending on the game. For instance, the *BEAR* wants the *HONEY*, but the *BALLOON* does not want to *POP*!

The envelope games are very versatile and can be played in many ways. The students enjoy making their own rules for each game. Here are some suggested versions:

### The person who draws the "target" card:

- Loses all cards and the game is over.
- Takes all cards from other players and wins the game.
- Puts their cards back into the envelope (along with the "target" card) and the game continues until the end of the session. The winner is the player with the most cards.
- Gets a point for drawing the "target" card and that card is returned to the envelope. The winner is the player with the most points at the end of the session.
- Takes the cards from other players and the "target" card is returned to the envelope to be selected again. When the last card is drawn, the player with ALL of the cards wins.

The envelope games can be very effective for students at the initial stages of therapy. It has been found that while playing envelope games, children who are not stimulable for their sounds may achieve close approximations when they are repeating the same word several times. While this task may be tedious in a drill session, it can be "fun" when playing an envelope game. It has also been observed that a student working at the word level may be able to progress to the phrase or sentence level while playing an envelope game by practicing the same word throughout the session.

# HUNGRY RABBITS




Directions: The student draws a card and describes the rabbit using a word, phrase or sentence. The player who draws the CARROT card collects all rabbit cards and wins the game.


Suggested responses:

• Word: "Rabbit"

• Phrase: "A soft <u>rabbit</u>"

• Sentence: "The rabbit can hop."





# **BLAST OFF!**





Directions: The student draws a card and describes the rocket using a word, phrase or sentence. The player who draws the MOON card wins the game.

# Suggested responses: • Word: "Rocket"

INITIAL R MEDIAL K

Phrase: "A space <u>rocket</u>"
Sentence: "The <u>rocket</u> landed on the moon."






# THE PIRATE'S PARROT



Directions: The student draws a card and describes the parrot using a word, phrase or sentence. The player who draws the PIRATE card collects all parrot cards and wins the

### Suggested responses:

- Word: "Parrot"
- Phrase: "A talking <u>parrot</u>"
  Sentence: "The <u>parrot</u> bit the pirate."






# HONEY OF A BEAR




Directions: The student draws a card and describes the bear using a word, phrase or sentence. The player who draws the HONEY card collects all bear cards and wins the

# Suggested responses: • Word: "Bear"

Phrase: "A brown bear"
Sentence: "The bear likes honey."





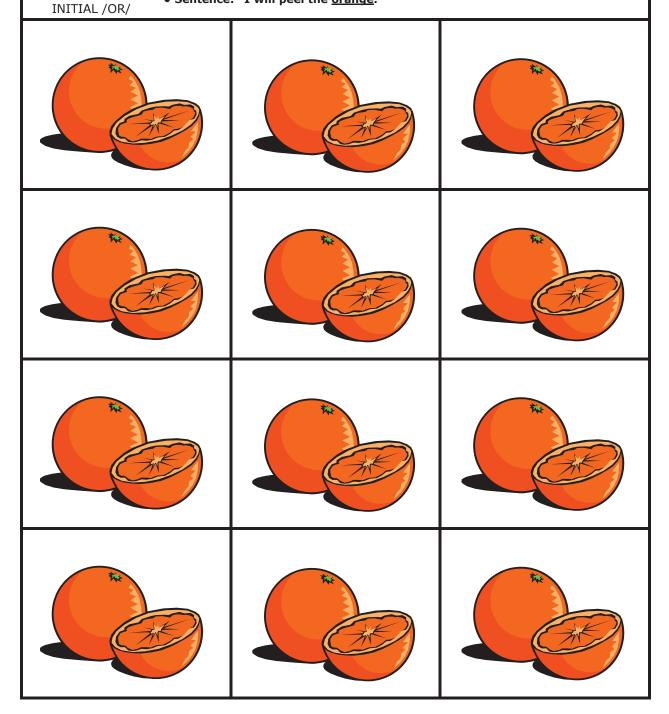
# FRESHLY SQUEEZED ORANGE JUICE




Directions: The student draws a card and describes the orange using a word, phrase or sentence. The player who draws the JUICE card wins the game.

### Suggested responses:

- Word: "Orange"
- Phrase: "An <u>orange</u> peel"
- Sentence: "I will peel the orange."





# HAMMER THAT NAIL!



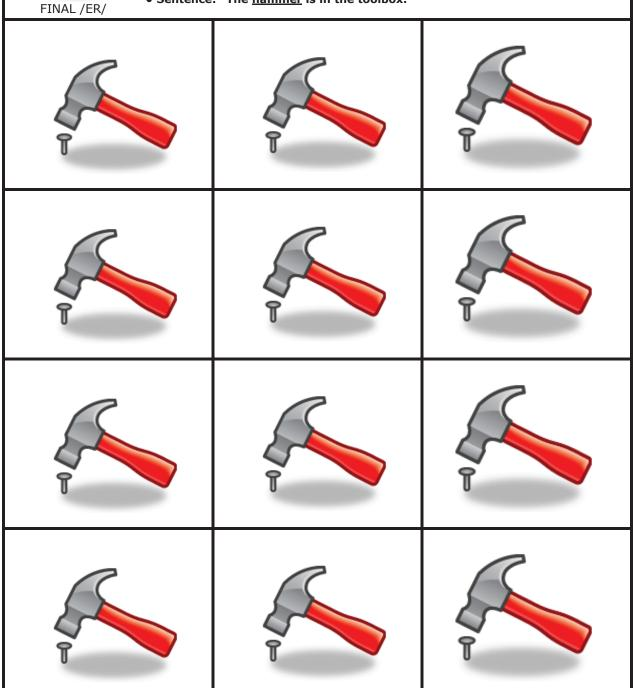
Directions: The student draws a card and describes the hammer using a word, phrase or sentence. The player who draws the NAIL card wins the game.

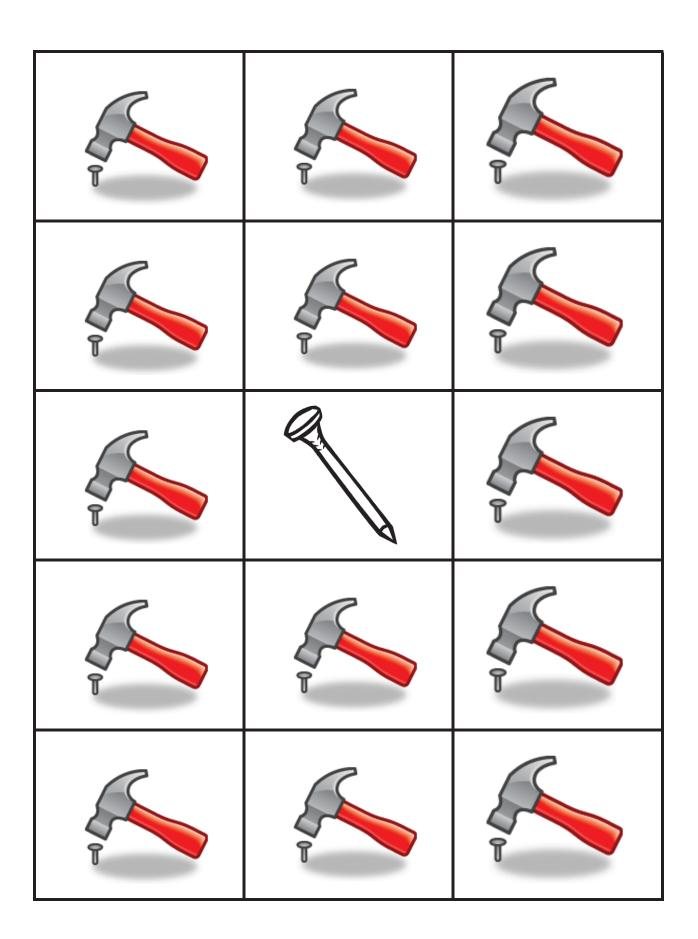
### Suggested responses:

• Word: "Hammer"

• Phrase: "A rusty <u>hammer</u>"

• Sentence: "The <u>hammer</u> is in the toolbox."






# BROKEN GUITAR STRING

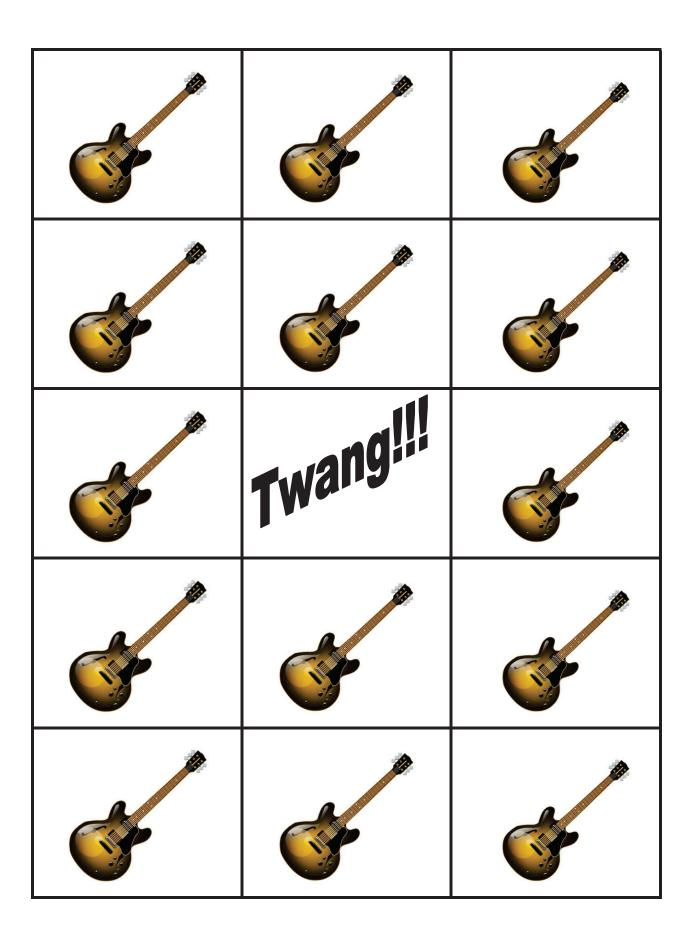


Directions: The student draws a card and describes the guitar using a word, phrase or sentence. The player who draws the TWANG card loses the game and returns the cards to the envelope.

### Suggested responses:

- Word: "Guitar"
- Phrase: "New guitar string"
- INITIAL G FINAL /AR/ Sentence: "I am taking guitar lessons."





### HOMEWORK ACTIVITIES

**Word of the Day:** This page can be copied on self-adhesive address labels to produce speech stickers. The sticker can be worn as a reminder to practice and to prompt others to ask the child to say the selected word. The labels are formatted for **1 1/3 x 4** inch address labels (Avery #8162)

**Sight Words:** These are commonly used words in the reading curriculum in many schools. The pages with the sight words in each sound position can be cut into small flash cards and given to the student to practice at home.

**Speech Bookmarks:** These lists can be copied on cardstock and cut apart into "bookmarks." Send the bookmarks home to practice, or tape them to the student's desk as a reminder to practice "good speech."

**Homework Sheets:** Words are written on these sheets to use as homework. Another suggestion is to fill in these sheets during the session by writing words that the child can say correctly. The words on the homework sheet can be practiced several times during the drill session to reinforce correct sound production.



I can say	I can say	
Just ask me!	Just ask me!	
I can say	I can say	
Just ask me!	Just ask me!	
I can say:	I can say	
Just ask me!	Just ask me!	200
I can say	I can say	
Just ask me!	Just ask me!	
I can say	I can say	
Just ask me!	Just ask me!	~N**
I can say	I can say	
Just ask me!	Just ask me!	
I can say	I can say	
Just ask me!	Just ask me!	~~~~~~~~~~~~~~~~~~~~~~~~~~~~~~~~~~~~~~

# R SIGHT WORDS

after	hurt	round
around	never	run
better	our	start
carry	over	there
every	rain	under
far	ran	very
first	read	were
four	red	where
her	ride	work
here	right	your

# SPEECH BOOKMARKS

R Initial	R Medial	R Final		
race	around	car		
rain	arrow	care		
rat	carrot	door		
reach	forget	ear		
rice	hero	fair		
ring	narrow	fur		
rock	orange	hair		
room	pirate	more		
rug	sheriff	pear		
run	zero	star		
R Initial	R Medial	R Final		
R Initial rabbit	R Medial area	R Final before		
نېسک		7(1)		
rabbit	area	before		
rabbit rainbow	area battery	before bigger		
rabbit rainbow raisin	area battery category	before bigger compare		
rabbit rainbow raisin reading	area battery category cereal	before bigger compare dinner dinosaur feather		
rabbit rainbow raisin reading recess	area battery category cereal dictionary	before bigger compare dinner dinosaur feather guitar		
rabbit rainbow raisin reading recess remind review ribbon	area battery category cereal dictionary gorilla	before bigger compare dinner dinosaur feather guitar indoor		
rabbit rainbow raisin reading recess remind review	area battery category cereal dictionary gorilla January	before bigger compare dinner dinosaur feather guitar		

# SPEECH BOOKMARKS

BR blends	CR blends	DR blends		
bracelet	crab	dragon		
branch	crash	draw		
bread	crayon	dream		
brick	creek	dress		
bridge	crew	drill		
bronco	crib	drink		
broom	cross	drive		
brother	crow	drop		
brownie	crown	drum		
brush	crumb	dry		
FR blends	GR blends	TR blends		
FR blends frame	GR blends grade	TR blends trade		
	<b>4</b> 00			
frame	grade	trade		
frame freeze	grade grandma	trade train		
frame freeze fresh	grade grandma grapes	trade train treat		
frame freeze fresh friend	grade grandma grapes grass	trade train treat tree trick tricycle		
frame freeze fresh friend fries frog from	grade grandma grapes grass gray green grill	trade train treat tree trick		
frame freeze fresh friend fries frog from front	grade grandma grapes grass gray green grill grip	trade train treat tree trick tricycle trophy trout		
frame freeze fresh friend fries frog from	grade grandma grapes grass gray green grill	trade train treat tree trick tricycle trophy		

5-MINUTE HOMEWORK										
NAME:						DA	TE:			
Pra	ctice sa	ying th	e follo	wing w	ords w	/ith	cor	rect R	sounds.	
	1. rad 2. rad 3. rai 4. rig 5. rin	ck n ht				7. 8. 9.		se ound og		
I said	the w	ords o	n this I	list:					wow!	
2 times	3 times	4 times	5 times	6 times	7 times	8 tii	mes	9 times	10 times	
Listene	er's Sig	nature								
			- 14 14 14							
			5-MINI	UTE HO	MEW	ORK				
NAME:			5-MINI	UTE HC	MEW	DA.				
	ctice sa					DA	TE:	rect R	sounds.	
	1. ral	obit nbow ading mind				oith 6. 7. 8.	rit ro ru ru	obon ocket inning isty riting		
Prac	1. rat 2. rai 3. rea 4. rer	obit nbow ading mind scue	ie follo	wing w		oith 6. 7. 8.	rit ro ru ru	obon ocket inning isty		
Prac	1. rat 2. rai 3. rea 4. rer 5. res	obit nbow ading mind scue	ne follo	wing w	ords w	on the factor of	rit ro ru ru	obon ocket Inning Isty riting	wow!	
Prace I said	1. rat 2. rai 3. rea 4. rer 5. res	obit nbow ading mind scue	ne follo	wing w	ords w	on the factor of	rit ro ru ru .wi	obon ocket Inning Isty riting	wow!	

		ļ	5-MINI	UTE HO	MEW	ORK			
NAME	i				-	DATE:			
Pra	ctice sa	ying th	ne follo	wing w	ords w	ith cor	rect R	sounds.	
	1. arr 2. car 3. du 4. hu 5. arc	rrot ring rry				6. sho 7. sca 8. pir 9. be 10.sh	ary ate		
I said	I the w	ords o	n this	list:				wow!	
2 times	3 times	4 times	5 times	6 times	7 times	8 times	9 times	10 times	
Listen	er's Sig		5-MIN	)TF 11	MEW	08k			~~
NAME		į	יאוווייי־כ	O IE AC	MEM	DATE:			
		nying th	ne follo	wing w	vords w		rect R	sounds.	
	1. cai	re				6. big	nger		
	2. stii 3. jar 4. do 5. ne	r - or				7. co 8. gu 9. mo	mpare itar	S	
I said	<ol> <li>sti</li> <li>jar</li> <li>do</li> </ol>	r - or ar	n this	list:		7. co 8. gu 9. mo	mpare itar other	S	
I said	2. sti 3. jar 4. do 5. ne	r - or ar		<b>list:</b> 6 times	7 times	7. co 8. gu 9. mo 10.di	mpare itar other nosau	r <b>wow!</b>	

			5-MIN	UTE HO	MEM	UKK			
NAME:						DATE:			
Pra	ctice sa	ying th	ne follo	wing w	ords w	ith cor	rect R	sounds.	
	1			_		6			
	2			_		7			_
	3			_		8			_
	4			_		9			_
	5			_		10			_
I said	the w	ords o	n this	list:				WOW!	
2 times	3 times	4 times	5 times	6 times	7 times	8 times	9 times	10 times	
		1	E-MINI	UTE HO	MEW	OPK			
NAME:			<u>5-71() Y </u>	O IE AC	MEM	DATE:			
		av a sei	ntence	with t	he follo	owing v			
	Sa	., a oc.	icciicc						
		-				_			_
	1					6			
	1 2	-				6 7 8			_
	1 2 3 4					6 7 8 9			_
	1 2 3 4 5					6 7 8 9			_
I said	1 2 3 4					6 7 8 9			_

# DIRECTIONS FOR PERCENTAGE CHART

### To Calculate the Percentage of Progress in a Session:

- Locate the number of total responses in the top row.
- Determine the number of incorrect responses given (errors).
- Find the number of errors on the left column of the chart.
- Move down and across to determine the correct percentage of production for the task.
- EXAMPLE: 40 responses with 5 errors. Percentage correct: 88%

### **Total Responses**

# Number of Errors

	25	30	35	40	45	50
1	96%	97%	97%	98%	98%	98%
2	92%	93%	94%	95%	96%	96%
3	88%	90%	91%	93%	93%	94%
4	84%	87%	89%	90%	91%	92%
5	80%	83%	86%	88%	89%	90%
6	76%	80%	83%	85%	87%	88%
7	72%	77%	80%	83%	84%	86%
8	68%	73%	77%	80%	82%	84%
9	64%	70%	74%	78%	80%	82%
10	60%	67%	71%	75%	78%	80%
11	56%	63%	69%	73%	76%	78%

### PERCENTAGE CHART 1-30 Errors Number of Responses 25 30 35 55 85 40 50 60 75 80 90 95 65 **70** 1 96% 97% 97% 98% 98% 98% 98% 98% 98% 99% 99% 99% 99% 99% 99% 92% 93% 94% 95% 96% 96% 96% 97% 97% 97% 97% 98% 98% 98% 98% 2 94% 95% 97% 3 88% 90% 91% 93% 93% 95% 95% 96% 96% 96% 96% 97% 92% 93% 4 84% 87% 89% 90% 91% 93% 94% 94% 95% 95% 95% 96% 96% 91% 5 80% 83% 86% 88% 89% 90% 92% 92% 93% 93% 94% 94% 94% 95% 76% 80% 83% 85% 87% 88% 89% 90% 91% 91% 92% 93% 93% 93% 94% 6 72% 77% 80% 84% 87% 91% 91% 92% 92% 93% 7 83% 86% 88% 89% 90% 73% 84% 85% 87% 88% 68% 77% 80% 82% 89% 89% 90% 91% 91% 92% 8 9 64% 70% 74% 78% 80% 82% 84% 85% 86% 87% 88% 89% 89% 90% 91% 67% 80% 82% 83% 85% 10 60% 71% 75% 78% 86% 87% 88% 88% 89% 89% 82% 56% 63% 69% 73% 76% 78% 80% 83% 84% 85% 86% 87% 88% 88% 11 52% 60% 66% 70% 73% 76% 78% 80% 82% 83% 84% 85% 87% 87% 12 86% Error 13 48% 57% 63% 68% 71% 74% 76% 78% 80% 81% 83% 84% 85% 86% 86% 14 44% 53% 60% 65% 69% 72% 75% 77% 78% 80% 81% 83% 84% 84% 85% 50% 57% 70% 73% 77% | 79% | 80% | 81% | 82% | 83% 84% 15I 40% 63% 67% 75% umber 36% 47% 54% 60% 64% 68% 71% 73% 75% 77% 79% 80% 81% 82% 16 83% 43% 51% 58% 66% 72% 74% 81% 82% 17 32% 62% 69% 76% 77% 79% 80% 49% 64% 28% 40% 55% 60% 67% 70% 72% 74% 76% 78% 79% 80% 81% 18 19 24% 37% 46% 53% 58% 62% 65% 68% 71% 73% 75% 76% 78% 79% 80% 20 20% 33% 43% 50% 56% 60% 64% 67% 69% 71% 73% 75% 76% 78% 79% 16% 30% 40% 48% 53% 58% 62% 65% 68% 70% 72% 77% 21 74% 75% 78% 60% 63% 22 12% 27% 37% 45% 51% 56% 66% 69% 71% 73% 74% 76% 77% 62% 65% 23 8% 23% 34% 43% 49% 54% 58% 67% 69% 71% 73% 74% 76% 72% 24 4% 20% 31% 40% 47% 52% 56% 60% 63% 66% 68% 70% 73% 75% 17% 58% 62% 25 29% 38% 44% 50% 55% 64% 67% 69% 71% 72% 74% 26 13% 26% 35% 42% 48% 53% 57% 60% 63% 65% 68% 69% 71% 73% 51% 10% 23% 33% 40% 46% 55% 58% 61% 64% 66% 68% 70% 72% **27** 28 7% 20% 30% 38% 44% 49% 53% 57% 60% 63% 65% 67% 69% 71% 29 3% 17% 28% 36% 42% 47% 52% 55% 59% 61% 64% 66% 68% 69% 30 14% 25% 33% 40% 45% 50% 54% 57% 60% 63% | 65% 67% 68%

### PERCENTAGE CHART **31-60 Errors** Number of Responses 35 55 85 40 45 50 60 65 70 **75** 80 90 95 38% 44% 31 11% 23% 31% 48% 52% 56% 59% 61% 64% 66% 67% 47% 9% 20% 29% 36% 42% 51% 54% 57% 60% 62% 64% 66% 32 6% 18% 27% 34% 40% 45% 49% 53% 56% 59% 61% 63% 33 65% 3% 32% 34 15% 24% 38% 43% 48% 51% 55% 58% 60% 62% 64% 35 13% 22% 30% 36% 42% 46% 50% 53% 56% 59% 61% 63% 36 10% 20% 28% 35% 40% 45% 49% 52% 55% 58% 60% 62% 8% 18% 26% 33% 38% 43% 47% 51% 54% 56% 61% 37 59% 5% 53% 55% 58% 38 16% 24% 31% 37% 42% 46% 49% 60% 39 3% 13% 22% 29% 35% 40% 44% 48% 51% 54% 57% 59% 40 11% 20% 27% 33% 38% 43% 47% 50% 53% 56% 58% 52% 9% 18% 25% 32% 37% 41% 45% 49% 54% 57% 41 Errors 7% 16% 24% 30% 35% 40% 44% 48% 51% 53% 42 56% 43 4% 14% 22% 28% 34% 39% 43% 46% 49% 52% 55% 44 2% 12% 20% 27% 32% 37% 41% 45% 48% 51% 54% of 45 10% 31% 44% 47% 53% 18% 25% 36% 40% 50% l Number 46 8% 16% 23% 29% 34% 39% 43% 46% 49% 52% 6% 15% 22% 28% 33% 37% 41% 45% 47 48% 51% 31% 47% 48 4% 13% 20% 26% 36% 40% 44% 49% 49 2% 11% 18% 25% 30% 35% 39% 42% 46% 48% 50 9% 17% 23% 29% 33% 38% 41% 44% 47% 7% 15% 22% 27% 32% 36% 40% 43% 51 46% 26% **52** 5% 13% 20% 31% 35% 39% 42% 45% 53 4% 12% 18% 24% 34% 41% 29% 38% 44% 54 2% 10% 17% 23% 28% 33% 36% 40% 43% 8% 21% 27% 31% 35% 39% 55 15% 42% 56 7% 14% 20% 25% 30% 34% 38% 41% 57 5% 12% 19% 24% 29% 33% 37% 40% 58 3% 11% 17% 23% 28% 32% 36% 39% 59 2% 9% 16% 21% 26% 31% 34% 38% 60 8% 14% 20% 25% 29% 33% 37%